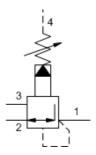
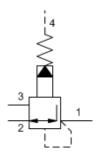
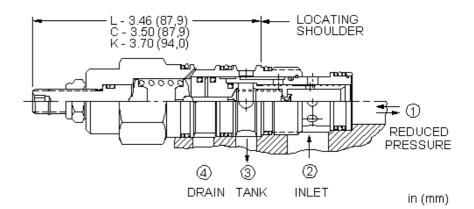


snhy.com/PVFA







Externally drained, pilot-operated pressure reducing/relieving valves reduce a high primary pressure at the inlet (port 2) to a constant reduced pressure at port 1, with a full-flow relief function from port 1 to tank (port 3). Draining the pilot section at port 4 makes these valves insensitive to pressure at tank (port 3) and provides a means for remote control by pilot or 2-way valves.

TECHNICAL DATA

NOTE: DATA MAY VARY BY CONFIGURATION. SEE CONFIGURATION SECTION.

Factory Pressure Settings Established at	blocked control port (dead headed)
Maximum Operating Pressure	350 bar
Control Pilot Flow	0,16 - 0,25 L/min.
Adjustment - No. of CW Turns from Min. to Max. setting	5
Locknut Hex Size	15 mm
Locknut Torque	9 - 10 Nm
Seal kit - Cartridge	Buna: 990022007
Seal kit - Cartridge	Polyurethane: 990022002
Seal kit - Cartridge	Viton: 990022006

NOTES

Maximum pressure differentials for spring ranges: A and B are 3000 psi (210 bar) D and E are 2000 psi (140 bar) W is 5000 psi (350 bar) inlet pressure

CONFIGURATION OPTIONS

Model Code Example: PVFALAN

L Standard Screw Adjustment

C Tamper Resistant - Factory Set

K Handknob

CONTROL

W Hex Wrench Adjustment

Y Tri-Grip Handknob

A 100 - 3000 psi (7 - 210 bar), 200 psi (14 bar) Standard Setting

B 50 - 1500 psi (3,5 - 105 bar), 200 psi (14 bar) Standard Setting

(L) ADJUSTMENT RANGE

D 25 - 800 psi (1,7 - 55 bar), 200 psi (14 bar) Standard Setting

25 - 400 psi (1,7 - 28 bar), 200 psi (14 bar) Standard Setting

W 150 - 4500 psi (10,5 - 315 bar), 200 psi (14 bar) Standard Setting

N Buna-N **E** EPDM V Viton

(A) SEAL MATERIAL

Standard Material/Coating

IAP Stainless Steel, Passivated ILH Mild Steel, Zinc-Nickel

(N) MATERIAL/COATING