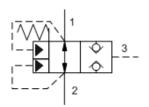
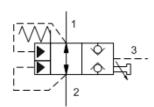
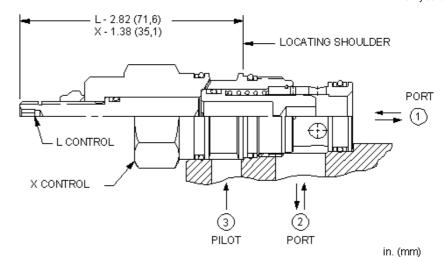


snhy.com/LOFO







These unbalanced, pilot-to-close logic valves are 2-way switching elements that are spring biased open. Pressure at either work port 1 or 2 will tend to keep the valve open while pressure at port 3 will tend to close it. The force generated at port 3 must be greater than the sum of the forces acting at port 1 and port 2 plus the spring force for the valve to close. NOTE: The pilot area (port 3) is 1.8 times the area at port 1 and 2.25 times the area at port 2.

## **TECHNICAL DATA**

NOTE: DATA MAY VARY BY CONFIGURATION. SEE CONFIGURATION SECTION.

Maximum Operating Pressure	350 bar
Maximum Valve Leakage at 110 SUS (24 cSt)	0,7 cc/min.
Pilot Volume Displacement	1,1 cc
Pilot Passage into Valve	0,9 mm
Area Ratio, A3 to A1	1.8:1
Area Ratio, A3 to A2	2.25:1
Seal kit - Cartridge	Buna: 990202007
Seal kit - Cartridge	Polyurethane: 990002002
Seal kit - Cartridge	Viton: 990202006

## **CONFIGURATION OPTIONS**

## Model Code Example: LOFOXDN

CONTROL	(X) MINIMUM PILOT PRESSURE	(D)	SEAL MATERIAL (N	MATERIAL/COATING
X Not Adjustable	<b>D</b> 50 psi (3,5 bar)		<b>N</b> Buna-N	Standard Material/Coating
		<u>.</u>	<b>V</b> Viton	IAP Stainless Steel, Passivated