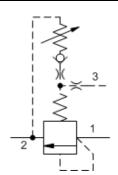
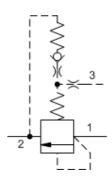
SERIES 4 / CAPACITY: 320 L/min. / CAVITY: T-19A

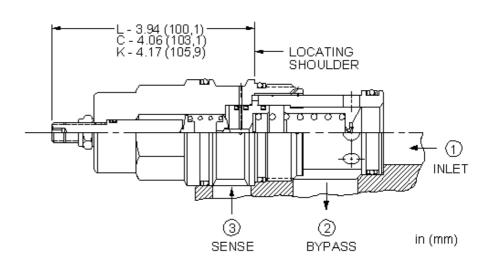


snhy.com/RVIB



<mark>sun</mark> hydraulics





Three-port normally closed modulating elements with relief provide two functions when combined with an external orifice. The mainstage is a bypass compensator that controls a priority flow into the circuit, determined by the external orifice. Input flow in excess of the priority flow is bypassed to tank (port 2). If the inlet (port 1) pressure rises to the valve setting, the valve operates as a normal relief valve.

TECHNICAL DATA

NOTE: DATA MAY VARY BY CONFIGURATION. SEE CONFIGURATION SECTION.

Factory Pressure Settings Established at	15 L/min.
Maximum Operating Pressure	350 bar
Response Time - Typical	10 ms
Maximum Valve Leakage at 110 SUS (24 cSt)	80 cc/min.@70 bar
Adjustment - No. of CW Turns from Min. to Max. setting	5
Locknut Hex Size	15 mm
Locknut Torque	9 - 10 Nm
Seal kit - Cartridge	Buna: 990019007
Seal kit - Cartridge	EPDM: 990019014
Seal kit - Cartridge	Polyurethane: 990019002
Seal kit - Cartridge	Viton: 990019006

CONFIGURATION OPTIONS

Model Code Example: RVIBLAN

CONTROL

C Tamper Resistant - Factory Set

K Handknob

100 - 3000 psi (7 - 210 bar), 1000 psi (70 bar) Standard Setting

(L) ADJUSTMENT RANGE

B 50 - 1500 psi (3,5 - 105 bar), 1000 psi (70 bar) Standard Setting

C 150 - 6000 psi (10,5 - 420 bar), 1000 psi (70 bar) Standard Setting

(A) SEAL MATERIAL N Buna-N

E EPDM

V Viton