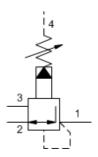
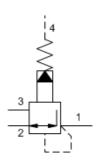
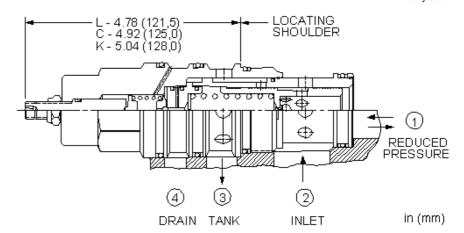


snhy.com/PVJA







Externally drained, pilot-operated pressure reducing/relieving valves reduce a high primary pressure at the inlet (port 2) to a constant reduced pressure at port 1, with a full-flow relief function from port 1 to tank (port 3). Draining the pilot section at port 4 makes these valves insensitive to pressure at tank (port 3) and provides a means for remote control by pilot or 2-way valves.

TECHNICAL DATA

NOTE: DATA MAY VARY BY CONFIGURATION. SEE CONFIGURATION SECTION.

Factory Pressure Settings Established at	blocked control port (dead headed)	
Maximum Operating Pressure	350 bar	
Control Pilot Flow	0,25 - 0,33 L/min.	
Adjustment - No. of CW Turns from Min. to Max. setting	5	
Locknut Hex Size	15 mm	
Locknut Torque	9 - 10 Nm	
Seal kit - Cartridge	Buna: 990024007	
Seal kit - Cartridge	EPDM: 990024014	
Seal kit - Cartridge	Polyurethane: 990024002	
Seal kit - Cartridge Viton: 990024006		

NOTES Maxin

Maximum pressure differentials for spring ranges: A and B are 3000 psi (210 bar) D and E are 2000 psi (140 bar) W is 5000 psi (350 bar) inlet pressure

CONFIGURATION OPTIONS

Model Code Example: PVJALAN

1	Standard	Screw A	diustment
	Jianuaru	JUICW F	Mujustificiti

- C Tamper Resistant Factory Set
- K Handknob

CONTROL

A 100 - 3000 psi (7 - 210 bar), 200 psi (14 bar) Standard Setting

B 50 - 1500 psi (3,5 - 105 bar), 200 psi (14 bar) Standard Setting

(L) ADJUSTMENT RANGE

- **D** 25 800 psi (1,7 55 bar), 200 psi (14 bar) Standard Setting
- **E** 25 400 psi (1,7 28 bar), 200 psi (14 bar) Standard Setting
- **W** 150 4500 psi (10,5 315 bar), 200 psi (14 bar) Standard Setting

N Buna-N E EPDM V Viton

(A) SEAL MATERIAL

Standard Material/Coating IAP Stainless Steel, Passivated

(N) MATERIAL/COATING

© 2018 Sun Hydraulics Corporation