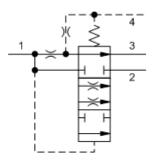
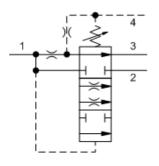
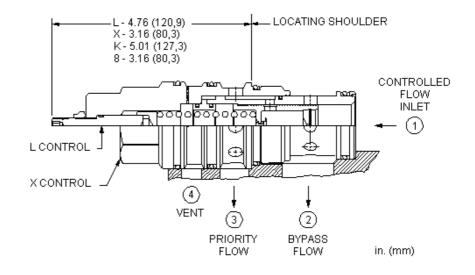
MODEL FVFA





<mark>sun</mark> hydraulics<sup>®</sup>





Ventable, bypass/restrictive, fixed-orifice, priority flow controls take an input flow at port 1 and use it to satisfy the priority flow at port 3. If the input flow exceeds the priority flow requirement, the excess is bypassed out port 2. The bypass flow may be used in a secondary circuit. A vent port (port 4) allows these valves to be controlled remotely.

## **TECHNICAL DATA**

NOTE: DATA MAY VARY BY CONFIGURATION. SEE CONFIGURATION SECTION.

Maximum Operating Pressure	350 bar		
Nominal Vent Flow	0,75 L/min.		
Maximum Input Flow	480 L/min.		
Locknut Hex Size	15 mm		
Locknut Torque	9 - 10 Nm		
Seal kit - Cartridge	Buna: 990024007		
Seal kit - Cartridge	EPDM: 990024014		
Seal kit - Cartridge	Polyurethane: 990024002		
Seal kit - Cartridge	Viton: 990024006		

## **CONFIGURATION OPTIONS**

## Model Code Example: FVFAXAN

CONTROL (2	() SETTING RANGE	(A)	SEAL MATERIAL	(N)
X Not Adjustable	A Replaceable Orifice .2 - 50 gpm (1 -		N Buna-N	
L Tuning Adjustment	200 L/min.)		E EPDM	
			V Viton	