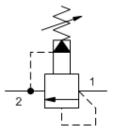
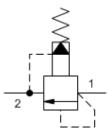


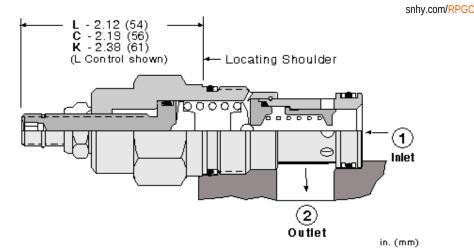
MODEL RPGC

## Pilot operated, balanced piston relief valve SERIES 2 / CAPACITY: 200 L/min. / CAVITY: T-3A









Pilot-operated, balanced-piston relief cartridges are normally closed pressure regulating valves. When the pressure at the inlet (port 1) reaches the valve setting, the valve starts to open to tank (port 2), throttling flow to regulate the pressure. These valves are accurate, have low pressure rise vs. flow, they are smooth and quiet, and are moderately fast.

## **TECHNICAL DATA**

NOTE: DATA MAY VARY BY CONFIGURATION. SEE CONFIGURATION SECTION.

Factory Pressure Settings Established at	15 L/min.
Maximum Operating Pressure	350 bar
Response Time - Typical	10 ms
Maximum Valve Leakage at 110 SUS (24 cSt)	50 cc/min.@70 bar
Adjustment - Number of Clockwise Turns to Increase Setting	5
Locknut Hex Size	15 mm
Locknut Torque	9 - 10 Nm
Seal kit - Cartridge	Buna: 990203007
Seal kit - Cartridge	EPDM: 990203014
Seal kit - Cartridge	Polyurethane: 990003002
Seal kit - Cartridge Viton: 990203006	

NOTES

For Series 1 cartridges configured with an O control (panel mount handknob), a .75 in. (19 mm) diameter hole is required in the panel.

## **CONFIGURATION OPTIONS**

## Model Code Example: RPGCLAN

CONTROL	(L) A	ADJUSTMENT RANGE (A	) SEAL MATERIAL (N)	MATERIAL/COATING	
<ul> <li>L Standard Screw Adjustment</li> <li>C Tamper Resistant - Factory Set</li> <li>J Capped Screw Adjustment</li> <li>K Handknob</li> <li>O Handknob with Panel Mount</li> <li>W Hex Wrench Adjustment</li> <li>Y Tri-Grip Handknob</li> </ul>		<ul> <li>A 100 - 3000 psi (7 - 210 bar), 1000 psi (70 bar) Standard Setting</li> <li>W 150 - 4500 psi (10,5 - 315 bar), 1000 psi (70 bar) Standard Setting</li> <li>B 50 - 1500 psi (3,5 - 105 bar), 1000 psi (70 bar) Standard Setting</li> <li>C 150 - 6000 psi (10,5 - 420 bar), 1000 psi (70 bar) Standard Setting</li> </ul>	N Buna-N E EPDM V Viton	Standard Material/Coating /AP Stainless Steel, Passivated /LH Mild Steel, Zinc-Nickel	
		<ul> <li>D 25 - 800 psi (1,7 - 55 bar), 400 psi (28 bar) Standard Setting</li> <li>E 25 - 400 psi (1,7 - 28 bar), 200 psi (14 bar) Standard Setting</li> <li>N 60 - 800 psi (4 - 55 bar), 400 psi (28 - 6 bar) Standard Setting</li> </ul>			
Created on 04/26/2017	© 2017	7 Sun Hydraulics Corporation	See www.sunhydraulics.com for detailed	I product information	1 of 2

**Q** 60 - 400 psi (4 - 28 bar), 200 psi (14 bar) Standard Setting