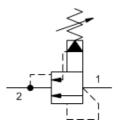
MODEL

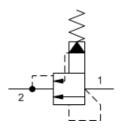
RQCB

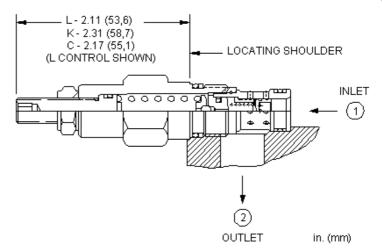




snhy.com/RQCB







Kick-down relief cartridges act similar to a circuit breaker in an electrical system. The valves will kick completely open and remain open once the pressure at the inlet (port 1) exceeds the valve settting, creating an unrestricted flow path from port 1 to tank (port 2). The valve remains open as long as the pressure at port 1 exceeds the pressure at port 2. To reset the valve, flow from port 1 to port 2 must cease and pressure at port 2 must be equal to or greater than the pressure at port 1.

TECHNICAL DATA

NOTE: DATA MAY VARY BY CONFIGURATION. SEE CONFIGURATION SECTION.

Factory Pressure Settings Established at	Kick down point
Maximum Operating Pressure	350 bar
Response Time - Typical	25 ms
Maximum Valve Leakage at 110 SUS (24 cSt)	30 cc/min.@70 bar
Adjustment - No. of CW Turns from Min. to Max. setting	5
Locknut Hex Size	15 mm
Locknut Torque	9 - 10 Nm
Seal kit - Cartridge	Buna: 990162007
Seal kit - Cartridge	Polyurethane: 990162002
Seal kit - Cartridge	Viton: 990162006

NOTES

CONTROL

Do not use in load holding applications.

CONFIGURATION OPTIONS

Model Code Example: RQCBLAN

Ctandard	Corour	A directmon	1

Standard Screw Adjustment

C Tamper Resistant - Factory Set K Handknob

75 - 3000 psi (5 - 210 bar), 1000 psi (70 bar) Standard Setting

(L) ADJUSTMENT RANGE

B 75 - 1500 psi (5 - 105 bar), 1000 psi (70 bar) Standard Setting

- C 75 6000 psi (5 420 bar), 1000 psi (70 bar) Standard Setting
- bar) Standard Setting **N** 75 800 psi (5 55 bar), 400 psi (28
- bar) Standard Setting **Q** 75 - 400 psi (5 - 28 bar), 200 psi (14
- bar) Standard Setting
- **W** 75 4500 psi (5 315 bar), 1000 psi (70 bar) Standard Setting

N Buna-N

V Viton

(A) SEAL MATERIAL