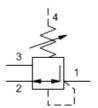
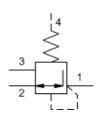
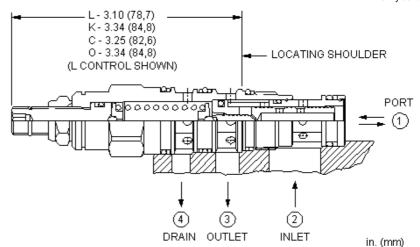


snhy.com/PSDB







Direct-acting, pressure reducing/relieving valves reduce a high primary pressure at the inlet (port 2) to a constant reduced pressure at port 1, with a full-flow relief function from port 1 to tank (port 3). Draining port 4 makes the valve insensitive to pressure at port 3. These valves incorporate a damped construction for stable operation allowing the use of high reduced pressure.

TECHNICAL DATA

NOTE: DATA MAY VARY BY CONFIGURATION. SEE CONFIGURATION SECTION.

Factory Pressure Settings Established at	blocked control port (dead headed)
Maximum Operating Pressure	350 bar
Maximum Valve Leakage at 110 SUS (24 cSt)	30 cc/min.@70 bar
Adjustment - No. of CW Turns from Min. to Max. setting	5
Locknut Hex Size	15 mm
Locknut Torque	9 - 10 Nm
Seal kit - Cartridge	Buna: 990021007
Seal kit - Cartridge	Polyurethane: 990021002
Seal kit - Cartridge	Viton: 990021006

NOTES

For Series 1 cartridges configured with an O control (panel mount handknob), a .75 in. (19 mm) diameter hole is required in the panel.

CONFIGURATION OPTIONS

Model Code Example: PSDBLAN

Chandand	C	A alimeters and	

- C Tamper Resistant Factory Set
- K Handknob

CONTROL

O Handknob with Panel Mount

500 - 3000 psi (35 - 210 bar), 700 psi (50 bar) Standard Setting

B 50 - 1500 psi (3,5 - 105 bar), 200 psi (14 bar) Standard Setting

(L) ADJUSTMENT RANGE

- **D** 25 800 psi (1,7 55 bar), 200 psi (14 bar) Standard Setting
- **E** 25 400 psi (1,7 28 bar), 200 psi (14 bar) Standard Setting
- **S** 25 200 psi (1,7 14 bar), 100 psi (7 bar) Standard Setting
- **W** 750 4500 psi (50 315 bar), 1000 psi (70 bar) Standard Setting

SEAL MATERIAL N Buna-N V Viton

Standard Material/Coatin

(N) MATERIAL/COATING

© 2018 Sun Hydraulics Corporation