

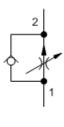


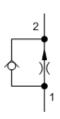
Fully adjustable pressure compensated flow control valve with reverse flow check

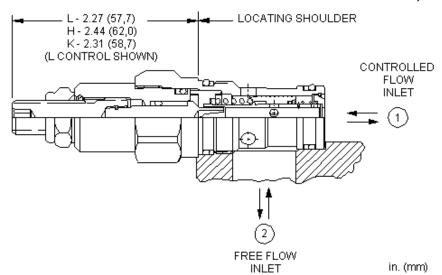
## SERIES 1 / CAPACITY: 23 L/min. / CAVITY: T-13A



snhy.com/FDBA







Fully adjustable, pressure-compensated flow controls with reverse-flow check provide precise flow regulation for meter-in or meter-out applications where there may be wide pressure fluctuations. They are infinitely adjustable from nearly closed up to the maximum flow. An integral high-capacity check valve provides unrestricted flow from port 2 to port 1.

## **TECHNICAL DATA**

NOTE: DATA MAY VARY BY CONFIGURATION. SEE CONFIGURATION SECTION.

Maximum Operating Pressure	350 bar
Adjustment - No. of CCW Turns from Fully Closed to Fully Open (Web) Sort	5
Locknut Hex Size	15 mm
Locknut Torque	9 - 10 Nm
Seal kit - Cartridge	Buna: 990010007
Seal kit - Cartridge	EPDM: 990010014
Seal kit - Cartridge	Polyurethane: 990010002
Seal kit - Cartridge	Viton: 990010006

**NOTES** For Series 1 cartridges configured with an O control (panel mount handknob), a .75 in. (19 mm) diameter hole is required in the panel.

## **CONFIGURATION OPTIONS**

## Model Code Example: FDBALAN

CONTROL	(L)	ADJUSTMENT RANGE	(A)	SEAL MATERIAL	(N)	MATERIAL/COATING

L Standard Screw Adjustment	<b>A</b> .1 - 6 gpm (0,4 - 23 L/min.)	N Buna-N	Standard Material/Coating
H Calibrated Handknob with Detent Lock	<b>B</b> .1 - 2 gpm (0,4 - 8 L/min.)	<b>E</b> EPDM	IAP Stainless Steel, Passivated
<b>K</b> Handknob		<b>V</b> Viton	<b>ILH</b> Mild Steel, Zinc-Nickel
Y Tri-Grip Handknob			