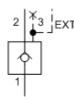
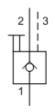
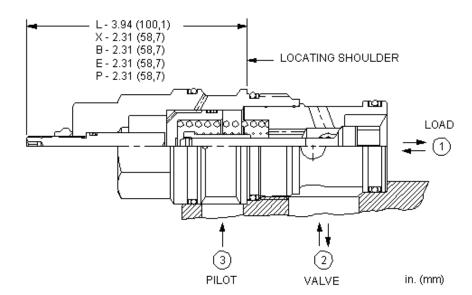


snhy.com/CKIB









This valve is a pilot to open check valve. It has a non-sealed pilot, a steel seat, and is non-vented. It allows free flow from the valve (port 2) to the load (port 1) and blocks flow in the opposite direction. Pressure at the pilot (port 3) will open the valve from port 1 to port 2. Pilot pressure needed at port 3 to open the valve is directly proportional to the load pressure at port 1. Pressure at port 2 directly opposes pilot pressure.

TECHNICAL DATA

NOTE: DATA MAY VARY BY CONFIGURATION. SEE CONFIGURATION SECTION.

Pilot Ratio	3:1	
Maximum Operating Pressure	350 bar	
Maximum Valve Leakage at 110 SUS (24 cSt)	0,07 cc/min.	
Seal kit - Cartridge	Buna: 990019007	
Seal kit - Cartridge	EPDM: 990019014	
Seal kit - Cartridge	Polyurethane: 990019002	
Seal kit - Cartridge	Viton: 990019006	

CONFIGURATION OPTIONS

Model Code Example: CKIBXCN

CONTROL	(X)	CRACKING PRESSURE	(C)	SEAL MATERIAL	(N)	MATERIAL/COATING
X Standard Pilot		C 30 psi (2 bar)		N Buna-N		Standard Material/Coating
L Manual Load Release		A 4 psi (0,3 bar)		E EPDM		IAP Stainless Steel, Passivated
		B 15 psi (1 bar)		V Viton		ILH Mild Steel, Zinc-Nickel
		D 50 psi (3,5 bar)				
		E 75 psi (5 bar)				
		F 100 psi (7 bar)				