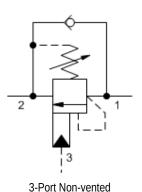
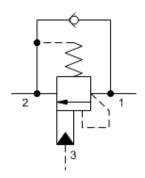


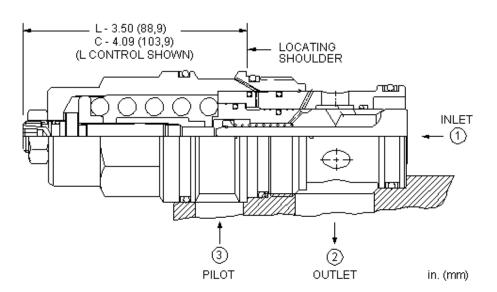
snhy.com/CBIG



sun hydraulics



3-Port Non-vented, Fixed Setting



Counterbalance valves with pilot assist are meant to control an overrunning load. The check valve allows free flow from the directional valve (port 2) to the load (port 1) while a direct-acting, pilot-assisted relief valve controls flow from port 1 to port 2. Pilot assist at port 3 lowers the effective setting of the relief valve at a rate determined by the pilot ratio.

Other names for this valve include motion control valve and over-center valve.

TECHNICAL DATA

NOTE: DATA MAY VARY BY CONFIGURATION. SEE CONFIGURATION SECTION.

Pilot Ratio	4.5:1
Maximum Recommended Load Pressure at Maximum Setting	270 bar
Maximum Setting	350 bar
Factory Pressure Settings Established at	30 cc/min.
Maximum Valve Leakage at Reseat	0,3 cc/min.
Adjustment - Number of Counterclockwise Turns to Increase Setting	3.75
Reseat	>85% of setting
Locknut Hex Size	19,1 mm
Locknut Torque	35 - 40 Nm
Seal kit - Cartridge	Buna: 990019007
Seal kit - Cartridge	Polyurethane: 990019002
Seal kit - Cartridge	Viton: 990019006

CONFIGURATION OPTIONS

Model Code Example: CBIGLJN

CONTROL (L) FUNCTIONAL SETTING RANGE (N) MATERIAL/COATING (J) SEAL MATERIAL

L Standard Screw Adjustment

C Tamper Resistant - Factory Set

- J 2000 5000 psi w/25 psi Check (140 -350 bar w/ 1,7 bar Check), 3000 psi (210 bar) Standard Setting
- C 2000 5000 psi w/4 psi Check (140 -350 bar w/ 0,3 bar Check), 3000 psi
- D 1000 2500 psi w/4 psi Check (70 -175 bar w/ 0,3 bar Check), 2000 psi

N Buna-N

V Viton

IAP Stainless Steel, Passivated **/LH** Mild Steel, Zinc-Nickel

Standard Material/Coating

(210 bar) Standard Setting

(140 Dai) Standard Setting

K 1000 - 2500 psi w/25 psi Check (70 -175 bar w/ 1,7 bar Check), 2000 psi (140 bar) Standard Setting